## pedaltrain®

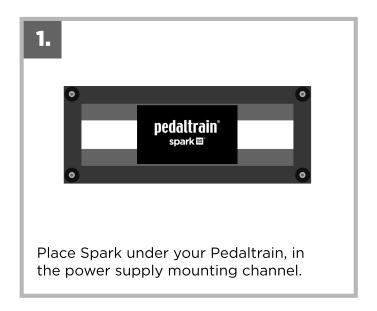


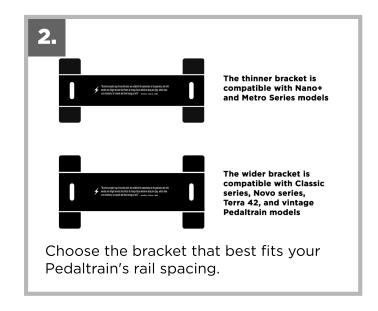
## **Installation Instructions:**

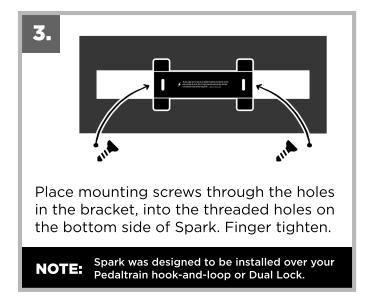
## TO MOUNT YOUR SPARK POWER SUPPLY, YOU'LL NEED:

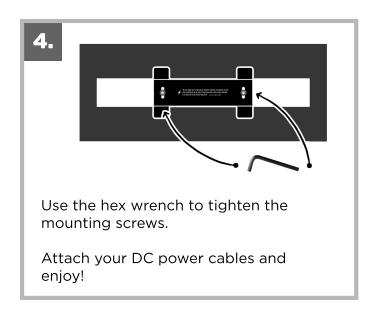
- Spark power supply unit
- 1 of the 2 included mounting brackets
- 2 included mounting screws

- Included Hex wrench
- Any model Pedaltrain pedal board (not included)









For more information and technical specifications visit **pedaltrain.com/spark**.